Congratulations!

Now that you've completed the activities in this adventure guide, you can now become a Junior Ranger. To receive your official badge, you must do one of the following:

- 1. Show this completed guide to a Park Ranger at Little River Canyon National Preserve.
- 2. Bring this completed guide to the Little River Canyon Center.
- 3. Send this completed guide to the following address and we will mail your Junior Ranger badge to you.

Little River Canyon National Preserve 4322 Little River Trail NE, Suite 100 Fort Payne, AL 35967

Want to learn more?

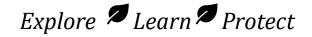
With the help of an adult, you can research more about Little River Canyon National Preserve! Visit our website, send us an email, or call us on the phone. We hope you enjoyed doing the activities in this guide and sharing your experience with your friends, family, and others in your community.

Call: 256-845-9605 Email: liri_information@nps.gov Web: <u>www.nps.gov/liri</u>



Little River Canyon National Preserve 4322 Little River Trail NE, Suite 100 Fort Payne, AL 35967

Junior Ranger Adventure Guide





Little River Canyon National Preserve

Name: _____

What is a Junior Ranger?

As a Junior Ranger, it is your responsibility to preserve and protect all nature. Junior Rangers love animals, plants, rivers and waterfalls, and would never hurt them. Also, Junior Rangers teach others the importance of taking care of the environment.




This Adventure Guide is your official welcome to Little River Canyon National Preserve! To become a Junior Ranger, you will need to complete all the parts of this book. Your parents can help you if you need it! When you complete all the requirements, you will be qualified to be a Junior Ranger and you will receive your well-earned Junior Ranger badge.

Requirements

- _____ Walk along at least one of the park's trails.
- _____ Visit a waterfall.
- _____ Pick up garbage or litter in the park.
- _____ Follow the safety signs and rules.
 - ___ Complete all the activities in this guide.

What do you like to do at Little River Canyon National Preserve?

There are many ways to enjoy the park! Draw a picture of something you enjoyed during your visit. Get creative!



<u>Words</u>

Sandstone	Canyon	Pitcher	Waterfalls	Luna
Extinction	Cherokee	Kayaking	Salamander	

<u>Horizontal</u>

2. Many people enjoy _____ on the river.

4. The _____ people lived in this area before being forced to leave on the Trail of Tears.

5. The park is home to many species which are in danger of _____.

- 6. The Green _____ is in danger of extinction.
- 8. A _____ is a deep gorge with a river running through it.
- 9. One of the _____ is called Little River Falls.

<u>Vertical</u>

- 1. A very rare plant that lives in the park is the Green _____ Plant.
- 3. Most of the rocks in the park are _____.
- 7. Spanish conquistador Tristan de la _____ explored Alabama.

Safety Rules

Safety is an important job for Junior Rangers. Following safety rules will help protect people and natural resources.

Instructions: Circle the correct answer to each question.

1. What kind of shoes should you wear when exploring the park?

a. Flip flops b. Tennis c. Heels

2. What is the name of the plant that makes your skin itch if you touch it?

a. Poison Ivy b. Goldenrod c. Pitcher Plant

3. The park has venomous snakes. What should you do if you find a snake?

 $\boldsymbol{a}.$ Try to move it $\,\boldsymbol{b}.$ Wait for it to leave $\,\boldsymbol{c}.$ Throw rocks at it

4. The waterfall is a dangerous place. How can you stay safe when exploring around the waterfall?

a. Jump from the top b. Swim under the waterfallc. Stay away from the edge of the waterfall

Poison Ivy (Hiedra Venenosa)



Word Search

There are many animals that live in the park. Look for the animals in the word search.


Which ones have you seen?

Where did you see them?



Treasure Hunt

Junior Rangers are curious and observant. When taking a walk along the trails, use all your senses to explore nature. Use the drawings below to help you find them all.






How do you catch insects?

- 1. The plant produces nectar which attracts insects.
- 2. Inside the pitcher, downward pointing hairs keeps the insect from escaping.
- 3. The insect slips on the inside and falls into the liquid below.
- 4. The liquid dissolves the insect and nutrients are absorbed by the plant.

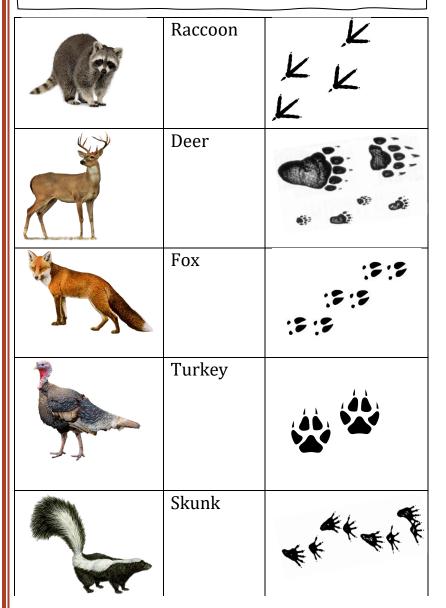


Help the Green Pitcher Plant attract the fly! Solve the maze.



Whose footprints are these?

Junior Rangers are experts in identifying animal tracks. Can you match each animal to its footprint? Draw a line to connect the animal to its track.



What animal am I?

Connect the dots to find out which animal is in the picture. Here are some clues to help you:

- 1. I live in the river.
- 2. Fish is my favorite food.
- 3. I like to slide on my belly.

I am a _____



